Fall 2017 Flex Feedback Survey

Tuesday, November 14, 2017

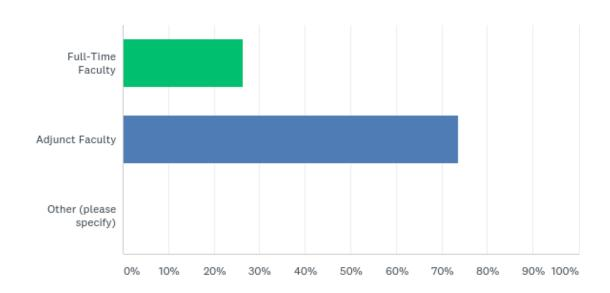
19

Total Responses

Date Created: Wednesday, November 01, 2017

Complete Responses: 12

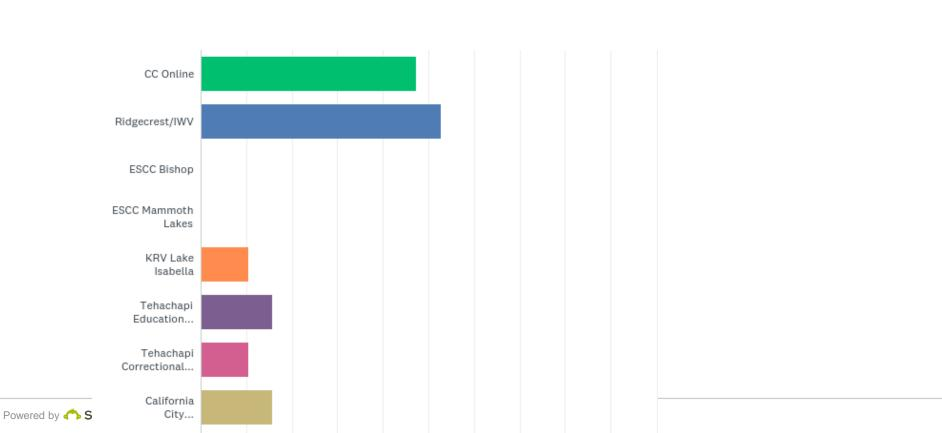
Q1: Are you....



Q1: Are you....

ANSWER CHOICES	RESPONSES	
Full-Time Faculty	26.32%	5
Adjunct Faculty	73.68%	14
Other (please specify)	0.00%	0
TOTAL		19

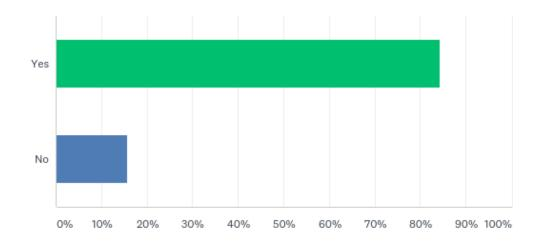
Q2: Which campus(es) do you teach at this semester (answer all that apply)?



Q2: Which campus(es) do you teach at this semester (answer all that apply)?

ANSWER CHOICES	RESPONSES		
CC Online	47.37%	9	
Ridgecrest/IWV	52.63%	10	
ESCC Bishop	0.00%	0	
ESCC Mammoth Lakes	0.00%	0	
KRV Lake Isabella	10.53%	2	
Tehachapi Education Center	15.79%	3	
Tehachapi Correctional Institute	10.53%	2	
California City Correctional Institute	15.79%	3	
Other (please specify)	0.00%	0	
Total Respondents: 19			

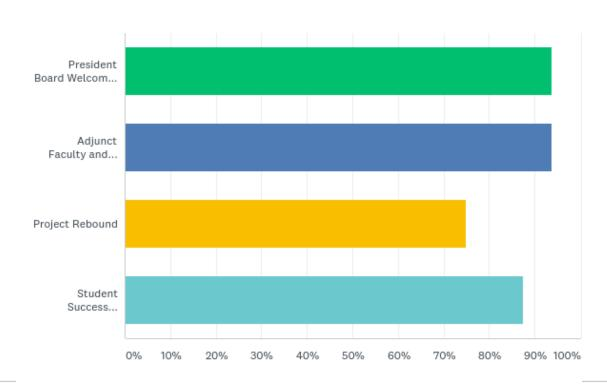
Q3: Did you attend Fall 2017 Flex?



Q3: Did you attend Fall 2017 Flex?

ANSWER CHOICES	RESPONSES	
Yes	84.21%	16
No	15.79%	3
TOTAL		19

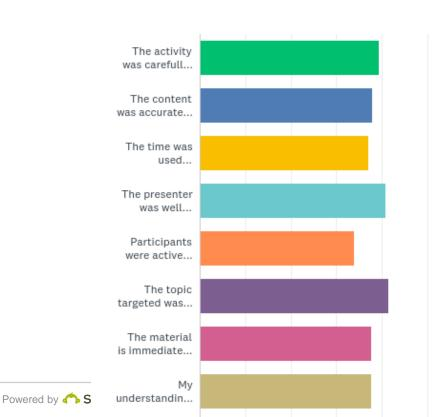
Q4: Which sessions did you attend (choose all that apply)?



Q4: Which sessions did you attend (choose all that apply)?

ANSWER CHOICES	RESPONSES		
President Board Welcome and Counseling Class-to-Career Presentation	93.75%	15	
Adjunct Faculty and College Governance	93.75%	15	
Project Rebound	75.00%	12	
Student Success Factors: Directed and Focused	87.50%	14	
Total Respondents: 16			

Q5: Please answer the following concerning the President Board Welcome and Counseling Class-to-Career Presentation:

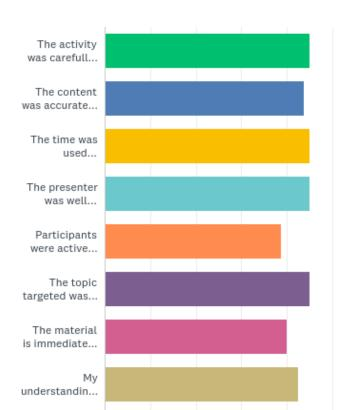


Q5: Please answer the following concerning the President Board **Welcome and Counseling Class-to-Career Presentation:**

Answered: 14 Skipped: 5

	STRONGLY DISAGREE	DISAGREE	NEUTRAL	AGREE	STRONGLY AGREE	N/A	TOTAL	WEIGHTED AVERAGE
The activity was carefully planned.	14.29% 2	0.00% 0	21.43% 3	7.14% 1	57.14% 8	0.00%	14	3.93
The content was accurately and adequately delivered.	7.14% 1	28.57% 4	0.00%	7.14% 1	57.14% 8	0.00%	14	3.79
The time was used effectively.	7.14% 1	21.43% 3	7.14% 1	21.43% 3	42.86% 6	0.00%	14	3.71
The presenter was well prepared.	7.14% 1	7.14% 1	7.14% 1	28.57% 4	50.00% 7	0.00%	14	4.07
Participants were active learners.	14.29% 2	7.14% 1	14.29% 2	42.86% 6	14.29% 2	7.14% 1	14	3.38
↑ S The topic	7.69%	7.69%	7.69%	15.38%	61.54%	0.00%		

Q9: Please answer the following concerning the Adjunct Faculty and College Governance:





Q9: Please answer the following concerning the Adjunct Faculty and College Governance:

		STRONGLY DISAGREE	DISAGREE	NEUTRAL	AGREE	STRONGLY AGREE	N/A	TOTAL	WEIGHTED AVERAGE
	The activity was carefully planned.	0.00%	0.00%	0.00%	50.00% 4	50.00% 4	0.00%	8	4.50
_	The content was accurately and adequately delivered.	0.00% 0	0.00% 0	12.50% 1	37.50% 3	50.00% 4	0.00%	8	4.38
_	The time was used effectively.	0.00% 0	0.00% 0	0.00%	50.00% 4	50.00% 4	0.00%	8	4.50
-	The presenter was well prepared.	0.00% 0	0.00% 0	0.00%	50.00% 4	50.00% 4	0.00%	8	4.50
	Participants were active learners.	0.00%	0.00%	25.00% 2	62.50% 5	12.50% 1	0.00%	8	3.88
Powered by AS	The topic	0.00%	0.00%	0.00%	50.00%	50.00%	0.00%		

Q13: Please answer the following concerning Project Rebound:





Q13: Please answer the following concerning Project Rebound:

Answered: 6 Skipped: 13

	STRONGLY DISAGREE	DISAGREE	NEUTRAL	AGREE	STRONGLY AGREE	N/A	TOTAL	WEIGHTED AVERAGE
The activity was carefully planned.	0.00% 0	0.00%	0.00%	33.33% 2	66.67% 4	0.00%	6	4.67
The content was accurately and adequately delivered.	0.00%	0.00%	0.00%	50.00%	50.00%	0.00%	6	4.50
The time was used effectively.	0.00% 0	0.00%	16.67% 1	33.33% 2	50.00% 3	0.00%	6	4.33
The presenter was well prepared.	0.00%	0.00% 0	0.00%	50.00% 3	50.00% 3	0.00%	6	4.50
Participants were active learners.	0.00%	0.00%	16.67% 1	33.33% 2	33.33% 2	16.67% 1	6	4.20
The topic	0.00%	0.00%	0.00%	50.00%	50.00%	0.00%		

Powered by S

Q17: Please answer the following concerning Student Success Factors: Directed and Focused:





Q17: Please answer the following concerning Student Success Factors: Directed and Focused:

	STRONGLY DISAGREE	DISAGREE	NEUTRAL	AGREE	STRONGLY AGREE	N/A	TOTAL	WEIGHTED AVERAGE
The activity was carefully planned.	0.00%	0.00% 0	0.00% 0	57.14% 4	42.86% 3	0.00%	7	4.43
The content was accurately and adequately delivered.	0.00%	0.00%	14.29% 1	42.86%	42.86% 3	0.00%	7	4.29
The time was used effectively.	0.00%	0.00%	28.57% 2	28.57% 2	42.86% 3	0.00%	7	4.14
The presenter was well prepared.	0.00%	0.00%	0.00%	42.86% 3	57.14% 4	0.00%	7	4.57
Participants were active learners.	0.00%	0.00%	28.57% 2	28.57% 2	42.86% 3	0.00%	7	4.14
y 🏠 S The topic	0.00%	0.00%	28.57%	14.29%	57.14%	0.00%		